
UNIMIR by mirSense

Single mode DFB CW QCL laser

UN0674C005HNA

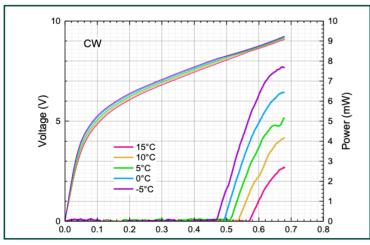


Benefits:

- Very tight linewidth that drives the very high sensitivity of gas sensing
- CW operation delivering mW levels of output power at room temperature
- Low power consumption for integration in portable gas analysers
- Very stable over time with good Allan deviation results when integrated inside a gas analyser

Laser characteristics

The curves¹ on the left indicate the voltage of the laser as a function of the applied DC current and for different laser chip temperatures. The curves on the right indicate the output power as a function of the applied DC current and for different laser chip temperatures.



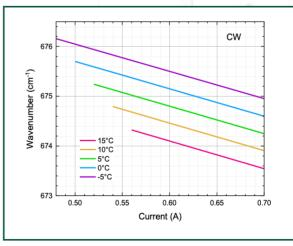
Single Mode Distributed Feedback Quantum Cascade laser at ~674 cm-1

For Benzene environmental monitoring at ~674 cm-1 wavelength.

The UniMir products are Distributed Feedback (DFB) Quantum Cascade lasers (QCL) that emit CW (continuous wavelength) infrared light at room temperature. The laser is mounted on a thermoelectric cooler inside a hermetically sealed High Heat Load (HHL) package integrating a collimation lens and a thermistor to readout the laser chip temperature.

By controlling the chip's operating temperature through the Peltier element inside the laser's package, customers tune the emission wavelength without mode hopping while keeping a single-mode operation.

2 The curves¹ indicate the laser single mode emission wavelength as a function of the applied DC current for different laser chip temperatures. Lasers with slightly shifted wavelength are also available.



1. These curves are a typical generic example and are not necessarily the curves of the manufactured laser that the customer will get.



TECHNICAL DATA





Optical features

Laser type	• QCL single mode DFB
Mode of operation	> CW
Guaranteed minium optical power at 674 cm-1	▶ 5 mW (with the base plate of the HHL-package at +20°C)
Full accessible wavelength range	> 2cm ⁻¹
Continuous tuning range	> 0.5 cm ⁻¹
Side mode suppression ratio	SMSR > 25 dB
Linewidth (FWHM)	< 100 Mhz (free-running with suitable electronics)
Divergence	< 10mrad
Beam quality	TM00
Output beam diameter (window output)	Typically 4 mm
Polarization	Linear vertically polarized



TECHNICAL DATA





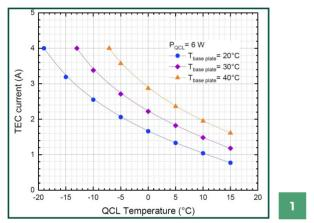
Mechanical and electrical features



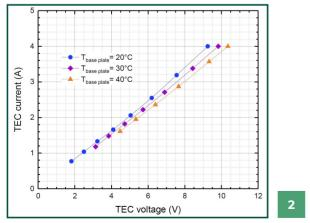
(1) Avoid water condensation

(2) The temperature of the QC-laser when operated is monitored by the built-in thermistor

Data about the built-in TEC



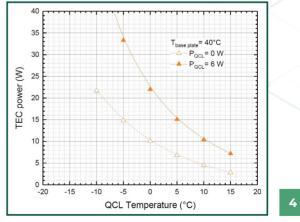
TEC current consumption as a function of the wanted QCL chip temperature for different base plate temperatures and for a QCL thermal load of 6 W.



Current-voltage characteristics of the built-in TEC for different temperatures of the base plate.

35 = 20°C P_{QCL}= 0 W 30 P_{QCL}= 6 W S 25 power 20 LEC 15 10 0 -15 -10 10 15 -20 -5 0 5 20 3 QCL Temperature (°C)

Power consumption of the built-in TEC¹ as a function of the QCL chip temperature for a base plate temperature of +20°C, with and without a thermal load in the QCL.



Power consumption of the built-in TEC^1 as a function of the QCL chip temperature for a base plate temperature of +40°C, with and without a thermal load in the QCL.


1) The power of the TEC needs to be extracted through the base plate of the HHL, along with the power of the QCL. Typically, one needs to sum the power of the TEC and the power of the QCL to know how much thermal power must be dissipated in the heatsink.



TECHNICAL DATA



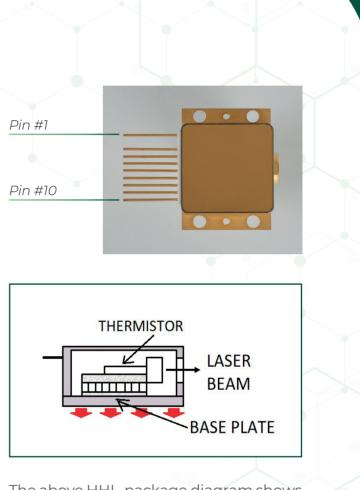
Electrical connections (pinout)



If you are looking for a driver to control this laser (temperature and current), mirSense recommends the Arroyo Instruments and Wavelength Electronics brands.

The part numbers for Wavelength Electronics drivers are : QCL1000 OEM (for OEM chassis mount use) and QCL1000 LAB (for benchtop laboratory use).

The part numbers for Arroyo Instruments are the 6310-QCL controller and 262-06-06-DB9 mount for plug and play operation. Higher thermal capacity systems are available, please contact Arroyo Instruments for more details.



The above HHL-package diagram shows the built-in thermistor that monitors the laser chip temperature. The diagram also shows the base plate that dissipates the heat generated by the TEC and the laser chip.



contact@mirsense.com +33 1 69 08 05 90 www.mirsense.com

NanoInnov – mirSense 2, boulevard Thomas Gobert - 91120 Palaiseau, France